FUNCTIONAL SPECIFICATION

CALENDAR Version 1

4/19/2001

1 Overview

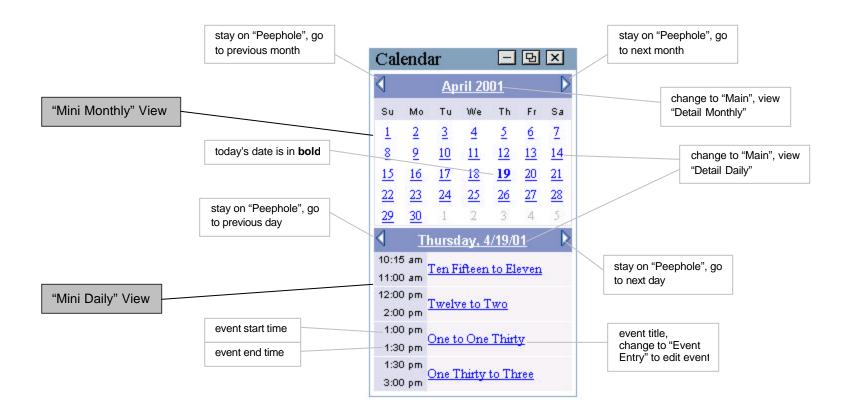
For version 1, the Calendar portal channel has 3 screens: "Peephole", "Main", and "Event". There are 6 views: "Mini Monthly", "Mini Daily", "Mini Entry", "Detail Monthly", "Detail Daily", and "Event Entry". The screens and views are organized as follows:

Peephole	
Mini Monthly]
Mini Daily	
	l

Main (Full Screen)	
Mini Monthly	Detail Monthly Detail Weekly or Detail Daily
Mini Entry	

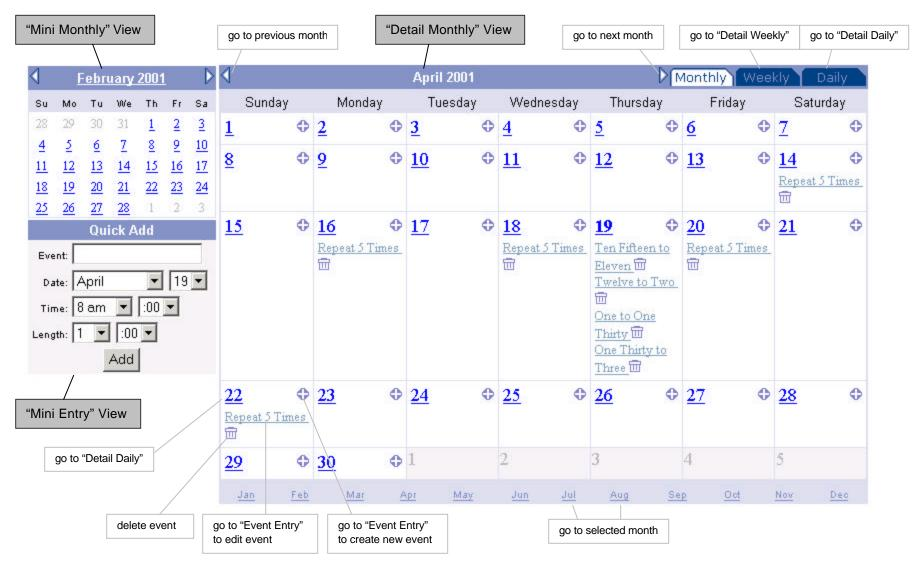
Event (Full Screen)
Event Entry

2 Peephole



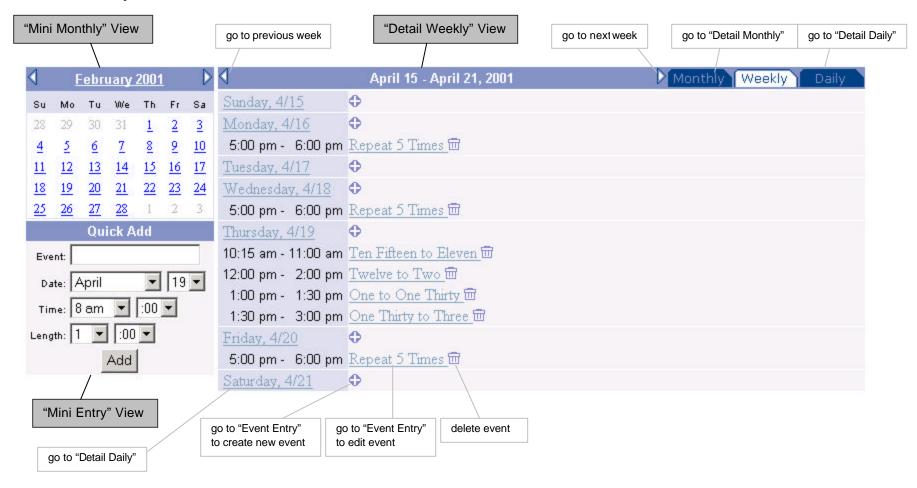
?? The "Mini Monthly" and "Mini Daily" views are independent, i.e., the monthly view can be in a different month/year than the daily view.

3 Main – Monthly



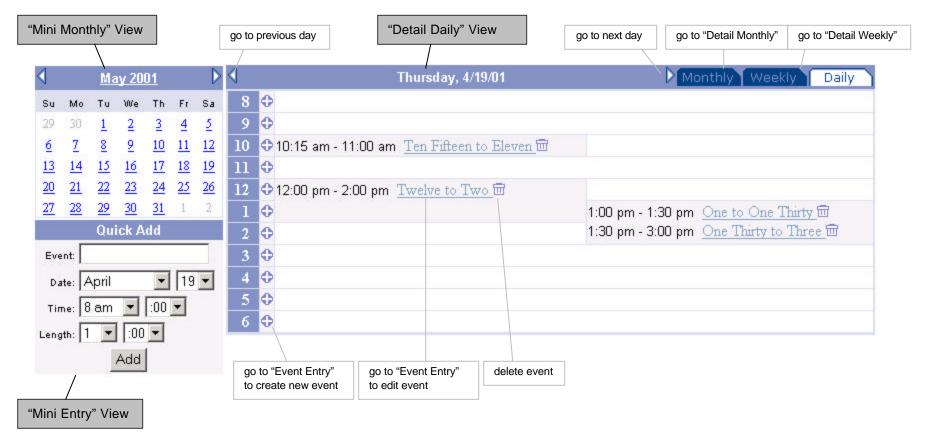
- ?? The "Mini Monthly" and "Detail Monthly" are independent.
- ?? To go to the next (previous) year, first select "December" ("January") and then click on "Next Month" ("Previous Month").

4 Main - Weekly



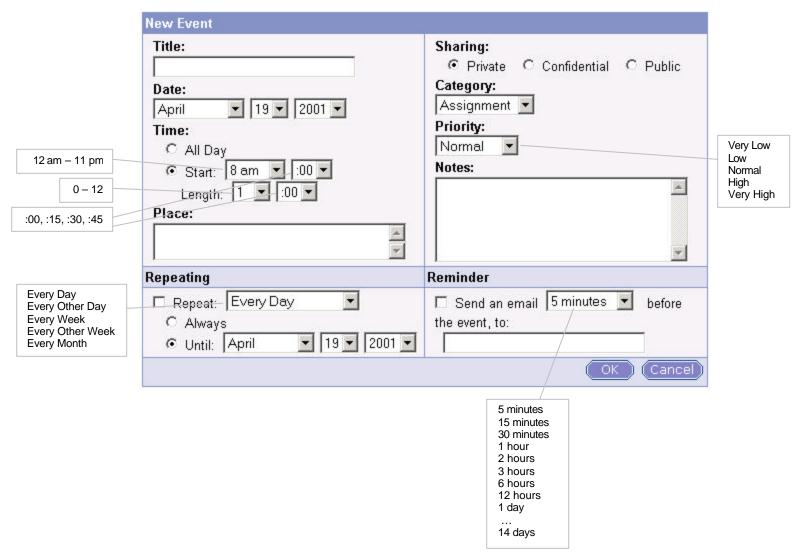
?? Events are listed in the order of starting times.

Main - Daily



- ?? Events that are not conflicting are listed in the same column. Events that are conflicting are listed in separate columns.
- ?? The listing begins at 8 am or the starting time of the first event, whichever earlier; and ends at 6 pm or the ending time of the last event, whichever later.

Event Entry - New Event



?? Values for "Category" are setup in the XLS file and are stored as-is by the Calendar server.

7 Event Entry – Edit Event

Edit Event	
Title: Ten Fifteen to Eleven Date: April	Sharing: Private C Confidential C Public Category: Assignment Priority: Normal
● Start: 10 am ▼ :15 ▼ Length: 0 ▼ :45 ▼ Place:	Notes:
Repeating	Reminder
Repeat: Every Day Always Until: April 20 2001	Send an email 5 minutes before the event, to:
Also apply changes to future dates	OK Cancel
For recurrent event, specify whether the changes to be applied to the selected instance only, or also to subsequent recurrent instances.	